JULIAN CHICHESTER

Look
17/18 book

JULIANCHICHESTER.COM

LONDON | NEW YORK



JULIAN CHICHESTER



Welcome to the first of what will become a regular 'Look Book' update, highlighting the recent designs seen Autumn/Winter 2017 and previewing others from Spring/Summer 2018.

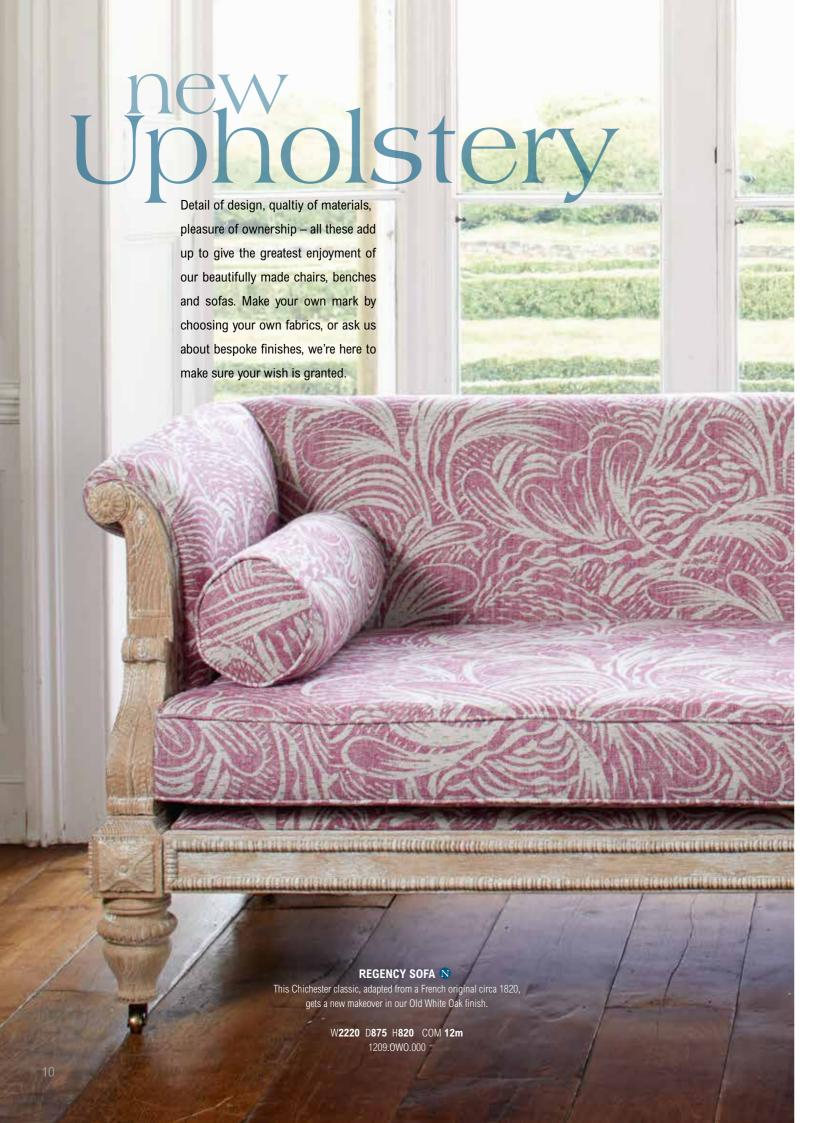
These new-style Look Books, supplemental to our regular catalogue, will enable us to keep you more up-to-date on the exciting design developments at Julian Chichester as they appear, along with information about all the innovative finishes and new materials as we introduce them to the range.

NEW ITEM / FINISH COLOURIST MADE TO ORDER













ALBERTO SOFA 🔊

Mid-century inspired, the Alberto Sofa features cantilevered arms with a tight seat and back that are contoured for comfort.

W1206 D786 H792 COM 3m Standard in White Distressed Walnut 4569.WDW.000



CHAGAL SETTEE 🔇

The Danish sensibility of the Chagal Settee lends its sensuous profile an air of panache.

W1734 D821 H799 COM 8m Standard in White Distressed Oak 4568.WDW.000







A low and slim, elegant daybed whose simple lines are accentuated by the contrast-piped edging. Ebonised or Bleached Oak frame.

W**605** D**465** H**775** COM **5.5m** Ebonised Oak 4593.MGD.000 Bleached Oak 4593.BOK.000



RICHTER BENCH
The frame is wrapped in pebble-grained Black Leather with Aged Brass details.

W**1400** D**450** H**500** COM **2m** 4608.BGL.000



An extremely comfortable long sleek Vladimir Kagan inspired sofa.

The frame sits on low Brass clad feet.

W**2570** D**1220** H**800** COM **15m** 4598.ABS.000

13



BUTTON CHAIR 🕥

This Danish-inspired low arm chair has a round tight seat and contoured tight back for comfort and style.

W780 D720 H740 COM 3m Distressed Walnut 4601.WDW.000 Grey Brown Oak 4601.GB0.000



European beauty with elegant simplicity. The loose boxed back and seat cushions are notched to fit around the arm.

W**640** D**885** H**753** COM **5m** 4607.SOK.000



A beautiful sculptural chair made from Distressed Walnut with turned Brass details on the arms.

W**785** D**865** H**850** COM **5m** 4579.WDW.000



A Pierre Jeanneret inspired chair from the 1950's in Bleached Aged Oak with upholstered arms.

W**670** D**710** H**900** COM **3m** 4583.BAO.000



Wrapped in hand-stitched Black Leather with Aged Brass accents and tightly upholstered seat.

W**535** D**625** H**765** COM **2m** 4570.BGL.000



TREACLE CHAIR 🕥

Simple in design the traditional Smoked Oak ladderback frame lounge chair has a loose, boxed seat and back cushion.

W**670** D**810** H**877** COM **3m** 4619.SOK.000



X CHAIR
X marks the perfect spot to relax in this Smoked Oak dining or

W**590** D**735** H**900** COM **3m** 4584.SOK.000

occasional chair with an upholstered seat and back.

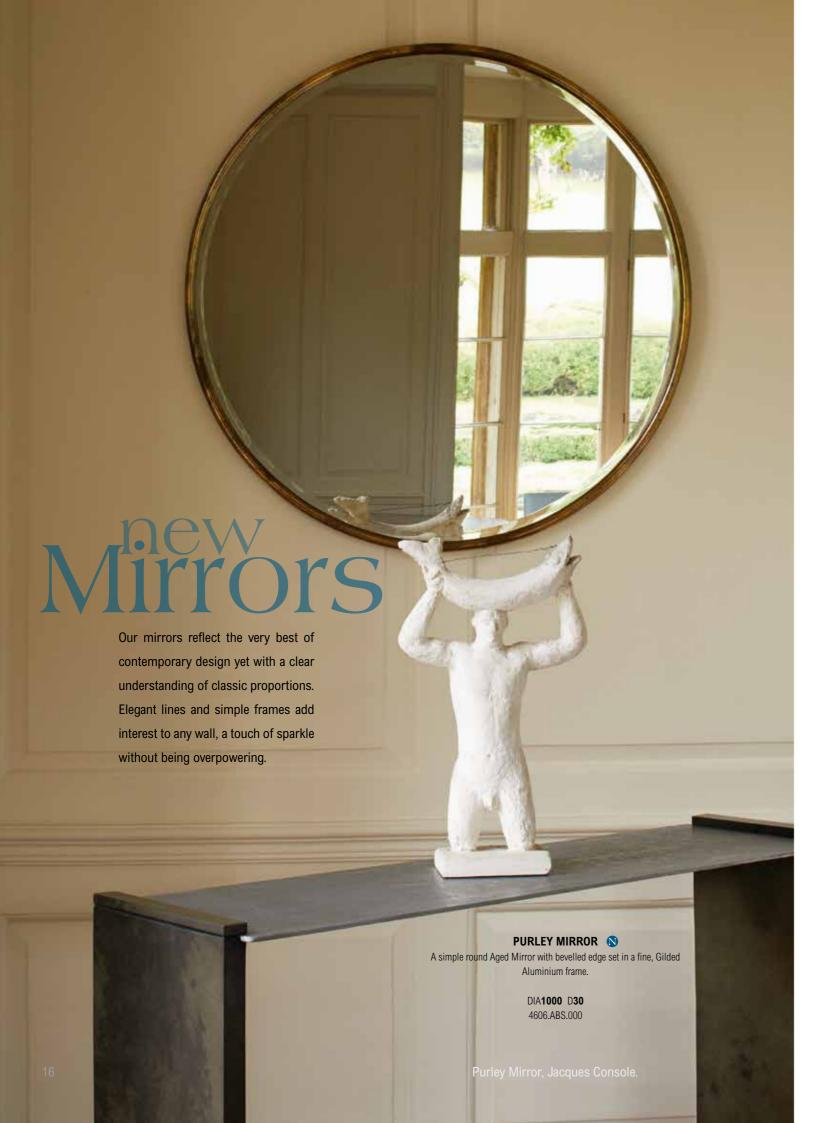


ROY'S CHAIR 🕥

A wonderful oversized adaptation of the Jean Royere classic to simply hug you as you sit. With Italian style brass legs.

W**915** D**860** H**1160** COM **6m** 4615.BIB.000

15





PIRELLI MIRROR 🔊

A Gio Pinto Italian style bevelled edge Plain Mirror with a wonderful free form shape. Framed in Aged Brass or Polished Nickel.

W800 D30 H1200

Polished Nickel / Plain Bevelled Edge Mirror 4594.NCP.000 Aged Brass / Plain Bevelled Edge Mirror 4594.ABS.000



TEARDROP MIRROR 🕥

A sculptural drop shaped brass framed mirror with a faux hanging nail. The mirror is slightly aged.

W**812** D**30** H**1117** 4567.ABS.000



SPANISH MIRROR 🕥

A Hepplewhite 1940's inspired Aged Brass framed Plain Mirror.

W**555** D**26** H**500** 4595.ABS.000



BUFFA MIRROR 🕥

SMALL W700 D30 H700

Polished Nickel / Plain Bevelled Edge Mirror 4596.NCP.000 Aged Brass / Plain Bevelled Edge Mirror 4596.ABS.000

LARGE W1200 D30 H1200

Polished Nickel / Plain Bevelled Edge Mirror 4610.NCP.000 Aged Brass / Plain Bevelled Edge Mirror 4610.ABS.000







COUNTESS MIRRORS 🔇

Beautifully feminine Aged Mirrors with a delicate 1940's inspired thin Brass frame.

SMALL RECTANGULAR W813 D30 H1118
Variegated Nickel 4211.VNF.000

SQUARE № W**1500** D**30** H**1500** 4525.ABS.000 **LARGE RECTANGULAR № W800 D30 H1600** 4526.ABS.000



A Gio Pinto Italian style bevelled edge Plain Mirror with a quirky free form shape. Available framed in Aged Brass or Polished Nickel.

RIVA MIRRORS 🕥

W1050 D30 H840
Polished Nickel / Plain Bevelled Edge Mirror 4613.NCP.000
Aged Brass / Plain Bevelled Edge Mirror 4613.ABS.000





GINS LONG CABINET 🔊

A quirky 3 door cabinet wrapped in Indian Rosewood with contrasting Black Vellum doors and inset Blackened Brass circular detailing.

W**2000** D**550** H**750** 4591.CVB.000



GINS SMALL CABINET 🔊

A 2 door version of the cabinet above. Gliding doors conceal two compartments with one adjustable shelf in each.

W**1332** D**550** H**750** 4616.CVB.000



OBAN CABINET 🕥

A beautiful adaptation of a 1960's Mackintosh sideboard combining Indian Rosewood, Black Vellum and solid Brass.

W2010 D450 H760

Vellum is a natural skin therefore colour variation is inevitable $\label{eq:vellow} 4597.\text{CVB}.000$



GORKY LONG CABINET N

A fabulous long low cabinet with Bronze or Brass clad sliding doors within a dark Smoked Oak frame on a Brass clad supporting rail with small brass feet on tapered legs.

W2500 D500 H6505

Bronze and Brass are hand applied and is therefore unique in their appearance
Smoked Oak / Brass 4600.BCR.000
Smoked Oak / Bronze 4600.SOK.000



GORKY SMALL CABINET 🔊

A smaller version of the cabinet above. The sliding doors conceal two compartments with one adjustable shelf in each.

W1500 D500 H650

Bronze and Brass are hand applied and is therefore unique in their appearance Smoked Oak / Brass 4528.BCR.000 Smoked Oak / Bronze 4528.SOK.000



DIEGO CABINET 🔇

Playing with form and a juxtaposition of materials with stunning results, the cupboard doors appear to float within the outer frame.

W2200 D500 H690

Bronze is hand applied and is therefore unique in its appearance Brown Bronze / High Gloss Ivory Vellum 4588.ISV.000 Brown Bronze / Brass Faux Shagreen 4588.XXS.000

21





A two-door version of our extremely popular Portobello Cabinet, featuring a hand-wrapped, corrugated motif on three-sides with mirrored top, resting on three circular feet. Two sycamore lined interior compartments with two adjustable shelves.

W1105 D500 H750

Wrapped Brass and Nickel are hand applied and are therefore unique in their appearance Variegated Nickel / Aged Mirror top 4617.VNF.000 Aged Brass / Verre Eglomisé top 4617.ABS.000



Adapted from a 1950's design this delicate Gilded frame combines well with the new High Gloss Teal Vellum shelves and drawer fronts.

W1500 D500 H2000

Vellum is a natural skin therefore colour variation is inevitable 2093.TSV.000



A Jean Royere inspired cabinet, the Smoked Oak frame sits on a Brass ledge and feet. Contrasting High Gloss Teal Vellum panels are framed within each door.

W2300 D550 H750

Vellum is a natural skin therefore colour variation is inevitable 4618.SOK.000



DIEGO CHEST 🚫

Playing with form and a juxtaposition of materials with stunning results, the drawers seem to float within the outer frame.

W1200 D500 H750

Bronze is hand applied and is therefore unique in its appearance Vellum is a natural skin therefore colour variation is inevitable Brown Bronze / High Gloss Ivory Vellum 4590.ISV.000 Brown Bronze / Brass Faux Shagreen 4590.XXS.000



Three deep drawers with lucite and brass pulls. High Gloss Laquered
Teal Vellum with an Aged Brass plinth base.

W1160 D530 H800

Vellum is a natural skin therefore colour variation is inevitable 4529.TSV.000



DIEGO BEDSIDE 🕥

The bedside version of the chest shown left, with three spacious drawers for storage.

W600 D450 H660

Bronze is hand applied and is therefore unique in its appearance Vellum is a natural skin therefore colour variation is inevitable Brown Bronze / High Gloss Ivory Vellum 4589.ISV.000 Brown Bronze / Brass Faux Shagreen 4589.XXS.000



SEAGO BEDSIDE N

The bedside version of the chest shown left, with three spacious drawers for storage.

W660 D480 H660

Vellum is a natural skin therefore colour variation is inevitable 4575. TSV.000



A double length version of the above with six deep drawers with lucite and brass pulls. In Black Vellum with an Aged Brass plinth base.

W2200 D530 H800

Vellum is a natural skin therefore colour variation is inevitable $4920. {\rm CVB.000}$





A petite, soft curved, 3-tiered table with semi-open shelves in a Dark Smoked Oak finish with Verre Eglomise inset top.

W**600** D**450** H**600** 4580.SOK.000



TITO BEDSIDE 🐧

Classic marquetry patterns reinterpreted in a lively patchwork of positive and negative space over Aged Mirror.

W**660** D**432** H**762** Grey Ash with Aged Mirror 4527.GMA.000





FIGARO SIDE TABLES 🔕

New Brass Faux Shagreen version of this pair of freeform occasional tables which can be used individually or together as a coffee table.

W**690** D**610** H**450** 2089.FS26.000



Arts & Crafts inspired Desk finished in a beautiful Aged Oak with a contrasting Honed Granite top

W**1500** D**400** H**850** 4586.HOE.000



Arts & Crafts inspired Desk finished in a beautiful Aged Oak with a contrasting Honed Granite top

W**600** D**600** H**600** 4585.HOE.000



RIACE COFFEE TABLE (§)

A beautiful low Bronze on Steel table. The thick steel top rests on a round Smartie shaped base.

W1100 D1100 H360

Bronze is hand applied and is therefore unique in its appearance 4250.XXD.000



SMARTIE COFFEE TABLE

Monolithic in scale and with the appearance of a single piece of cast Bronze, this low coffee table has a sculptural and serene presence.

DIA**1100** H**350**

Bronze is hand applied and is therefore unique in its appearance 4566.XXD.000



MING CONSOLE 🕥

This elegant design, with its round cylindrical feet, was originally made from Elm in the 19th Century.

W1300 D400 H840

Bronze Cast is hand applied and is therefore unique in its appearance Zinc Faux Shagreen 4574.FS25.000 Dark Bronze 4574.XXD.000



This off-centre pedestal side table has a dark Bronze cast top and base with an oak column and contrasting Aged Brass detail.

W600 D500 H600

Bronze Cast is hand applied and is therefore unique in its appearance 0000.BAO.000



RICHTER CONSOLE N

A well proportioned console table, wrapped entirely in saddle-stitched Leather with Brass corner and ring details. The legs sit on Brass balls.

> W1300 D400 H840 4532.BGL.000



A Jacques Adnet inspired drinks trolley, clad with beautiful saddle stitched Leather, Brass detail and an Aged Mirror inserts.

> W806 D500 H780 4531.BGL.000





MELROSE COFFEE TABLE N

A striking Coffee Table with four Bronze sections sitting on and underneath a textured Bronze top with a Smoked Oak edging.

W1000 D800 H400

Bronze is hand applied and is therefore unique in its appearance 4572.XXD.000



BIZARRO COFFEE TABLE N


This 1970's style floating Glass square coffee table sits over a Dark Bronze base on interesting Verre Eglomise central support.

W1000 D1000 H360

Bronze is hand applied and is therefore unique in its appearance 4573.XXD.000



29







DUBLIN DINING TABLE 🕥

A sophisticated combination of wrapped natural Black Vellum and Aged Brass base with a thin Blackened Brass top.

 STANDARD
 LARGE

 DIA1500 H760
 DIA1820 H760

 4606.CVB.000
 4607.CVB.000

Brass is hand applied and is therefore unique in its appearance Vellum is a natural skin therefore colour variation is inevitable Black Vellum Base (ONLY) 4604.CVB.000

ROTARY DINING TABLE 🔇

Reminiscent of Henry Moore and Noguchi, the base is our innovative Brown Bronze or Blackened Brass, the top in Dark Smoked Oak.

DIA**1500** H**765**

Bronze is hand applied and is therefore unique in its appearance
Brown Bronze Base (ONLY) 4581.XXS.000
Blackened Brass Base (ONLY) 4581.BCB.000
Brown Bronze Base / Smoked Oak Top 4620.SOK.XXS
Blackened Brass Base / Smoked Oak Top 4620.SOK.BCB



31

